Laboratory Exhaust Systems Vektor®-H High Plume





September 2017

Laboratory Exhaust Systems



The Vektor[®]-H is a cost-effective, self-contained, high plume laboratory exhaust system designed to remove hazardous or noxious fumes from a laboratory, dilute the fumes with bypass air and expel them from the laboratory building so the fumes do not contaminate the roof area or are re-entrained into building make-up air systems.

Benefits of the Vektor-H:

- · Licensed to bear the AMCA Seal for Sound and Air Performance
- · Applicable to constant or variable volume exhaust systems
- Meets ANSI Z9.5, NFPA 45 and ASHRAE guidelines
- Performance capacities from 500 26,000 cfm and up to 4 in. wg per fan (800 - 44,200 m³/hr and up to 1,000 Pa)
- · Configurable in single, double or triple fan systems
- Spark B resistant construction



Greenheck Fan Corporation certifies that the Vektor-H laboratory exhaust fans shown herein are licensed to bear the AMCA Seal. The ratings shown are based on tests and procedures performed in accordance with AMCA Publication 211 and AMCA Publication 311 and comply with the requirements of the AMCA Certified Ratings Program. The Ratings Seal applies to sound and air performance as shown in the Vektor-H Performance catalog, 00.LAB.NB002 R3 4-2017



Vektor-H

The Greenheck Vektor Advantage

The Greenheck Vektor-H laboratory exhaust system is a better, lower cost alternative to a field built-up exhaust system.

- Installed quickly and easily on Greenheck's reinforced roof curb model GPFHL
- Requires less roof deck space
- Designed to withstand up to 125 mph wind-loads without guy wires
- A cleaner installation with fewer roof penetrations
- No performance losses due to field fabricated inlet or outlet ducts



Vektor-H system

Field built-up system

Ease of Maintenance

The Vektor-H provides safe, easy inspection and maintenance of internal fan components. By removing one access panel, service to the fan wheel, shaft and bearing assembly is accomplished without removing the fan from the system.



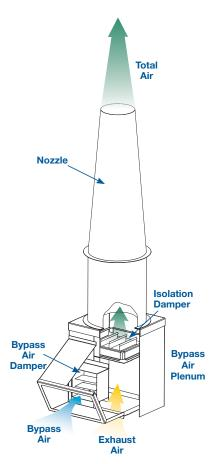
Computer Aided Product Selection

Greenheck's eCAPS and CAPS programs provide fast selection of Vektor-H units along with detailed drawings and fan specifications. Available at www.greenheck.com.



Design Features & Applications





Performance Ranges

Vektor-H models use an efficient tapered outlet nozzle to accelerate the exhaust to a high velocity, giving the exhaust additional momentum to be displaced high above the roof.

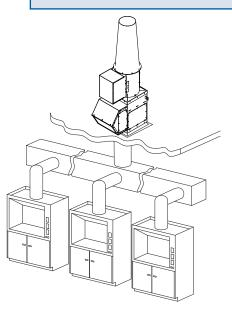
Chemical Emission and Odor Dispersion – Plume Height Calculations

The effective plume height is an important factor in designing exhaust systems servicing laboratories. The effective plume height needs to be high enough to avoid exhaust re-entrainment into the same or adjacent buildings. Fan discharge type, concentration levels and airflow volumes all affect the needed effective plume height. The effective plume height (h_e) is the physical height of the fan system (h_s) plus the plume rise (h_r).

ASHRAE 2015 Applications Handbook (Chapter 45) on laboratory design and the Greenheck CAPS program use a geometric formula called momentum flux equation to calculate plume rise (h_r). The formula takes into account downwind distance, height of the building, prevailing wind speed and the terrain factor surrounding the building.

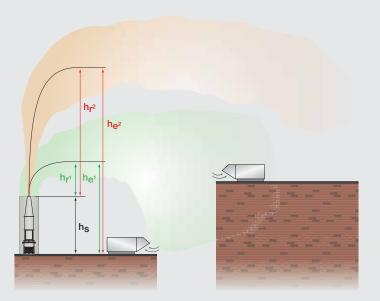
Applications

- High School and College Laboratories
- Restaurant Exhaust
- Wastewater Treatment Facilities
- Forensic Labs
- Hospital Isolation Rooms



Design Versatility

The Greenheck Vektor-H laboratory exhaust system can be applied to single as well as multiple manifolded fume hoods.



Licenses, Certifications & Standards, LabCoat™

Licenses and Certifications

AMCA – For Vektor-H performance pages showing AMCA licensed data for sound and air performance, please refer to the Vektor-H Laboratory Exhaust System Performance catalog.

UL 705 Power Ventilator – Vektor-H models are available with the UL/cUL 705 (Underwriters Laboratory) Listing on a wide variety of 50 and 60 hertz motors. This listing ensures the use of UL approved electrical components. Motors are available in NEMA totally enclosed, fan cooled (TEFC), or explosion proof (EXP) designs.

UL 762 Restaurant Exhaust – The Vektor-H, inline grease exhaust fan, is an alternative for kitchen applications when the requirement for a high plume rise is deemed necessary. The Vektor-H with the UL 762 grease option is designed to withstand the demands of high temperature kitchen grease exhaust. UL 762 is concerned with fans designed for removal of smoke and grease laden vapors.

High Wind – The Vektor-H has also been tested and certified by an independent third party to meet the hurricane and high wind standards of the Miami Dade Building Code Compliance Office, the Florida Building Council and the Texas Department of Insurance (TDI).

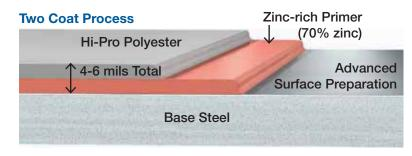
Complete certification reports can be found on the Miami-Dade website for the Notice of Acceptance (NOA) number 14-0325.05 (www.miamidade.gov), the Florida Building Code website for the Florida Product Approval number FL17237 (www.floridabuilding.org), or the Texas Department of Insurance website under TDI number RV-88 (www.tdi.texas.gov).

LabCoat[™] Corrosion-Resistant Coating

- Components are electrostatically powder coated with LabCoat, a two-part corrosion-resistant zinc-rich coating. Standard color is concrete grey. Optional colors are available upon request.
- Step 1: Advanced surface preparation (8-stage chemical wash)
- Step 2: A zinc-rich epoxy primer is applied and partially cured
- Step 3: The finish coat of polyester resin (Hi-Pro Polyester) is applied and then fully cured at 400°F

LabCoat is not affected by the UV component of sunlight (does not chalk), and has superior corrosion resistance to acids, alkalis, solvents and harsh environments (high humidity, coastal applications). The LabCoat system exceeds 4000 hour ASTM B117 Salt Spray Resistance.

LabCoat Cross Section



LabCoat Test Data

Salt Spray ASTM B117				Durability		* Chemical Resistance Ratings							
Hours	1000	2000	3000	4000	Pencil Hardness ASTM D3363	Cross-Hatch Adhesion ASTM D3359-B	Bl	each	Sulfuric Acid (10%)	HCI (10%)	MEK	Chlorine (0.1%)	NaOH (20%)
Permatector™	Permatector™			3H	No Failure		0	0	0	1	0	1	
Hi-Pro Polyester 2H N				No Failure	0 - No effect								
Perma-Z					3H	No Failure	1 - Slight change in gloss or color 2 - Surface etching, severe staining, but film integrity remains						
LabCoat					2H	No Failure	3 - Significant pitting, cratering, swelling, or erosion with obvious						
					5	surface	deterioration	ı					

*For additional chemical resistance of Hi-Pro Polyester, see Greenheck Application Guide FA/110-04R5



Model Vektor-H is available

with the UL/cUL 705 Electrical Listing

Building Value in Air

GREENHECK



File #E40001



Model Vektor-H is available with the UL 762 Listing (Power Ventilators for Restaurant Exhaust Applications) Maximum Operating Temperature 400°F File #MH11745

Standard Construction Features and Options



Nozzle - High velocity, conical discharge nozzle reduces system effects associated with a quick or abrupt reduction in the discharge stack diameter.

Extension - Standard component on sizes 9 through 22 to increase the overall system height to a minimum of 10 ft. (3 m) above the roof deck. The extension is manufactured from welded steel and coated with LabCoat.

- 3 Motor Cover Designed to protect the motor and drive components from rain, moisture, dust, and dirt. The motor cover is manufactured from welded steel and coated with LabCoat.
- 4 NEMA-3R Toggle Disconnect Switch Factory mounted and wired NEMA-3R switch is available to disconnect power prior to performing field service work.
- Drives Belts and sheaves are sized for 200% of motor horsepower with a minimum of two belts.
- 6 Motor Premium efficient, standard NEMA frame, TEFC motor with 1.0 service factor when used with a variable frequency drive (VFD) and 1.15 service factor with across the line operation.
- 7 Wheel A backward-inclined, non-overloading wheel manufactured of welded aluminum and coated with Hi-Pro Polyester.
- **Bypass Air Plenum** *(optional)* Facilitates the addition of ambient air to the exhaust airstream. The additional air increases the dilution of the exhaust air and also increases the discharge momentum resulting in greater displacement above the roof. On variable volume systems, the bypass air plenum and damper allow reduction of lab exhaust volume by adding ambient air to the exhaust airstream. This allows the fan to run at a constant speed without the need for a variable frequency drive. Bypass air plenums are constructed of heavy-gauge welded steel and are coated with LabCoat.
- 9 Isolation Damper (optional) A parallel blade damper used to allow maintenance on a fan while others are in operation. The isolation damper also prevents backflow on a redundant fan while the system is operating. Dampers are fabricated of steel or aluminum and are coated with Hi-Pro Polyester. Control options are gravity or electric (2-position, spring return) actuators.
- 10 Bypass Air Damper (optional) Opposed blade damper used to bring ambient air into the fan system for additional dilution or an increase in plume rise. Dampers fabricated of steel are coated with Hi-Pro Polyester. Control options are electric or a manual quadrant.
- 11 Weatherhood (included with Bypass Air Damper) Designed to protect the bypass air damper and actuator (optional) from rain, moisture, dust, and dirt. Weatherhoods are manufactured from welded steel and coated with LabCoat.
- 12 Roof Curb A structural support fabricated of 14 gauge galvanized/galvaneal steel structurally reinforced to provide a minimum wind-load rating of 125 mph (200 km/hr) without the use of guy wires on the installed Vektor-H system.

Drain Connection - A drain connection located at the bottom of the fan housing allows for removal of any rain or condensation. An additional drain (standard) is located at the bottom of the bypass air plenum.


Fasteners - All fasteners provided are stainless steel for additional corrosion-resistant protection.

Spark-Resistant Construction - All size fans are manufactured to meet AMCA type "B" spark-resistant construction (aluminum wheel and shaft seal).

Bearings - Air handling quality bearings in excess of L_{10} - 100,000 hour bearing life (equal to L_{50} - 500,000 hrs). Nylon extended lube lines allow for fan bearing lubrication.







11


Performance



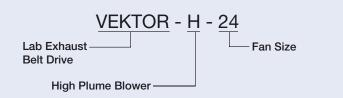
Unit	Performance	Range (cfm)	Nozzle Size Range				
Size	Minimum	Maximum	Minimum	Maximum			
9	270	1,705	4	9			
10	420	1,960	5	10			
12	600	2,640	6	13			
13	810	3,160	7	14			
16	1,050	7,080	8	18			
18	1,320	7,880	9	19			
22	1,650	10,560	10	22			
24	2,760	14,760	13	27			
30	3,690	19,640	15	30			
36	5,310	24,000	17	38			
No	zzle Data	Effec	tive Stack He	eight*			
Size	Outlet Area	Outle	Outlet Velocity (ft/min.)				
(in)	(ft²)	3000	3500	4000			
4	0.09	13.4	14.0	14.5			
5	0.14	14.3	15.0	15.7			
6	0.20	15.1	16.0	16.8			
7	0.27	16.0	17.0	18.0			
8	0.35	16.8	18.0	19.1			
9	0.44	17.7	18.9	20.2			
10	0.55	18.5	19.9	21.4			
11	0.66	19.4	20.9	22.5			
12	0.79	20.2	21.9	23.6			
13	0.92	21.1	22.9	24.8			
14	1.07	21.9	23.9	25.9			
15	1.23	22.8	24.9	27.0			
16	1.40	23.6	25.9	28.2			
17	1.58	24.5	26.9	29.3			
18	1.77	25.3	27.9	30.5			
19	1.97	26.2	28.9	31.6			
20	2.18	27.0	29.9	32.7			
22	2.64	28.8	31.9	35.0			
24	3.14	30.5	33.9	37.3			
26	3.69	32.2	35.9	39.5			
27	3.98	33.0	36.8	40.7			
28	4.28	33.9	37.8	41.8			
30	4.91	35.6	39.8	44.1			
32	5.59	37.3	41.8	46.4			
34	6.31	39.0	43.8	48.6			
36	7.07	40.7	45.8	50.9			
38	7.88	42.4	47.8	53.2			

* Effective stack height values assume system height of 10 feet, wind speed of 10 mph. Plume rise calculated assuming a 10 mph crosswind. (3,000 ft/min. is the minimum recommended outlet velocity per ANSI 29.5.) For a full range of fan performance, consult the Laboratory Exhaust Systems, Vektor-H Performance Manual, 00.LAB.NB002 R3 4-2017



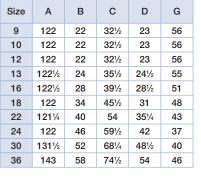


Model Number Nomenclature





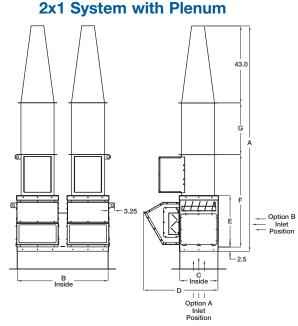
1x1 System - Fan Only



		43.0	
		 A 	
		D	
Ins Ins Squ - C	3 ide iare	L_2.5	

All dimensions are in inches.

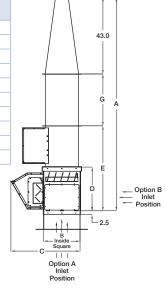
- A = Overall system height (less curb)
- B = Length of curb cap (inside dimension)
- C = Width of curb cap (inside dimension)
- D = Width of plenum (including weatherhood)
- E = Height of plenum
- F = Height of plenum and fan (less curb cap)
- G = Height of stack extension



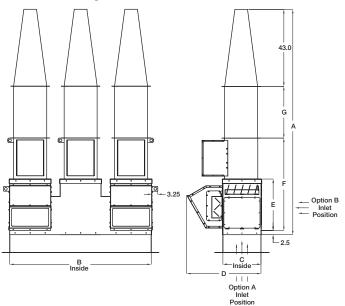
Size	А	в	с	D	E	F	G
9	122	481/2	21 %	40	27	50	29
10	122	481/2	21 %	40	27	50	29
12	122	481/2	21 %	40	27	50	29
13	122 ½	52 ¹ / ₂	235/8	45	28	52 ¹ / ₂	27
16	122 ½	60 ½	27 %	50	30	58 ½	21
18	122	72 ½	335/8	57	31	62	17
22	121 ¼	841/2	39 %	64	34	69 ¹ / ₄	9
24	122	96 ½	45%	71	37	79	-
30	131 ½	1081/2	51 %	79	40	88 ½	-
36	143	120 ½	57 %	87	46	100	_

1x1 System with Plenum

Size	А	в	с	D	Е	G
9	122	21 %	40	27	50	29
10	122	21 %	40	27	50	29
12	122	21 %	40	27	50	29
13	122 ¹ / ₂	23%	45	28	52 ½	27
16	122 ¹ / ₂	27 %	50	30	58 ½	21
18	122	335%	57	31	62	17
22	121¼	39%	64	34	69 ¹ / ₄	9
24	122	45%	71	37	79	-
30	131½	51 %	79	40	88 ½	-
36	143	57 %	87	46	100	_



3x1 System with Plenum



Size	А	В	С	D	E	F	G
9	122	75%	21 %	40	27	50	29
10	122	75%	21 %	40	27	50	29
12	122	75%	21 %	40	27	50	29
13	122 ½	81 %	235/8	45	28	52 ¹ / ₂	27
16	122 ½	93%	27 %	50	30	58 ½	21
18	122	111¾	335/8	57	31	62	17
22	121¼	129%	39 5⁄8	64	34	69 ¹ / ₄	9
24	122	147%	45%	71	37	79	-
30	131½	165%	51 %	79	40	88 ½	_
36	143	183%	57 %	87	46	100	_

FERTOR[®] Family of Lab Exhaust Systems

High Plume - Effective means of creating a discharge plume height to prevent re-entrainment of chemical exhaust fumes into make-up air systems.



High Plume Dilution - Fan design that entrains and mixes outside ambient air into the exhaust airstream prior to exiting out the windband discharge. Potentially hazardous exhaust or exhaust fumes are diluted and dispersed quickly.



- Vektor-MD
 - High Plume Discharge Nozzle with **Entrainment and Dilution**
 - Mixed flow wheel / bifurcated housing Compact design
 - Up to 83,000 cfm and 11.5 in. wg





- Vektor-CD
- High Plume Discharge Nozzle with Entrainment and Dilution Centrifugal wheel
- Highest efficiency / easy service design Up to 122,000 cfm and 13.5 in. wg

High Plume Variable Geometry Nozzle (VGN) - The discharge area automatically adjusts to maintain a constant discharge velocity and remain compliant to design codes. VGN maximizes effective plume heights during periods of reduced flow and lower discharge velocity fixed nozzles.



Vektor-HS

- VGN discharge nozzle technology
- Variable volume flow constant velocity discharge
- Centrifugal wheel Up to 26,000 cfm and
- 3.5 in. wg



- Vektor-MS VGN discharge nozzle
- technology Variable volume flow -
- constant velocity discharge Mixed flow wheel / bifurcated
- housing Up to 32,000 cfm and 10 in. wg



/ektor-CS VGN discharge nozzle

- technology Variable volume flow constant velocity discharge
- Centrifugal wheel
- Up to 32,000 cfm and 10 in. wg




Our Commitment

As a result of our commitment to continuous improvement, Greenheck reserves the right to change specifications without notice.

Specific Greenheck product warranties are located on greenheck.com within the product area tabs and in the Library under Warranties.









P.O. Box 410 • Schofield, WI 54476-0410 • Phone (715) 359-6171 • greenheck.com

00.LAB.1001 R7 9-2017 RG Copyright © 2017 Greenheck Fan Corp.

